## **Enclosures**

## T-BOX branch coupling

enclosures:

size "44.27" size "57.27"

1 branch-off T-BOX coupling



1 branch-off T-BOX coupling to be fitted on DIN rails



description	part No.	part No.
for 2 🔞 hoods with lever and gasket "44.27" size and one housing "44.27" 🔇 size	CYG 06H06	
for 2 😉 hoods with lever and gasket "44.27" size and one housing "57.27" () size	CYG 06H10	
for 2 🕒 hoods with lever and gasket "44.27" size		CYG 06H06D

CYG...H06 / H10

and one housing "44.27" (2) size for 2 (3) hoods with lever and gasket "44.27" size

## How to use the CYG 06H branch coupling

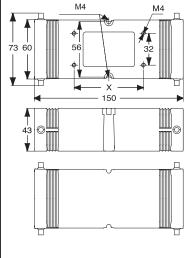
The cables are branched off by using the CYG 06H coupling in the 1 or 2 branch-off versions. Multi-pole inserts "44.27" size can be fitted inside the two side recesses.

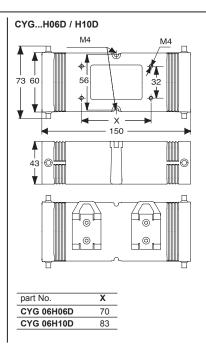
The entire unit can be used with one lever hoods complete with connector inserts.

The front faces can be fitted with "44.27" and/or "57.27" size bulkhead housings.

The coupling may also be used as an adapter by using a combination of different insert versions. The CHC 06 LG cover may be used to close the coupling side faces.

In the branch-offs, the CSS series dual spring terminal inserts allow two wires to be connected without having to fit additional terminals inside the coupling.



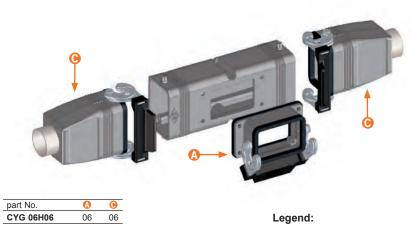


CYG 06H10D

 part No.
 X

 CYG 06H06
 70

 CYG 06H10
 83



```
        part No.
        Image: CYG 06H06
        O6
        O6

        CYG 06H10
        10
        06
        O6

        CYG 06H06D
        06
        06
        O6

        CYG 06H10D
        10
        06
        O6
```

Legend: () bulkhead mounting housings () hoods with lever and gasket (LG)

