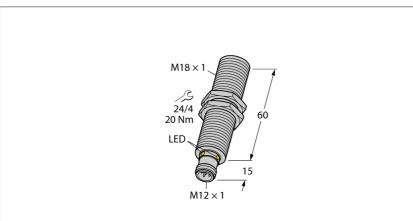
Ultrasonic Sensor Diffuse Mode Sensor RU40U-M18E-2UP8X2-H1151





Type designation Ident-No.

Function	Ultraso
Range	2540
Resolution	0.5 mm 50 mm 5 mm 300 ki 0.15 % 1.5% c ≤ ± 0.5 20 mm ≤ 3 m
minimum measuring range	
minimum switching range	
Ultrasound frequency	
Repeat accuracy	
Temperature drift	
Linearity error	
Edge lengths of the nominal actuator	
Approach speed	
Pass speed	≤ 1.3 r
Operating voltage	153
Residual ripple	10 % l
DC rated operational current	≤ 150 ≤ 50 m ≤ 1000 ≤ 0.1 r 60 ms 300 ms 300 ms NO/NC Switch Switch 10.4 F 2 5 mr
No-load current I₀	
Load resistance	
Residual current	
Response time typical	
Readiness delay	
Output function	
Output 1	
Output 2	
Switching frequency	
Hysteresis	
Voltage drop at I	≤ 2.5 \
Short-circuit protection	yes/ C
Reverse polarity protection	yes
Wire breakage protection	yes
Design	Thread
Radiation direction	straigh
Dimensions	75 x Ø
Housing material	Metal,
Transducer material	Plastic
Electrical connection	Conne
Protection class	IP67
Ambient temperature	-25+
Storage temperature	-40+
Declaration of conformity EN ISO/IEC	EN 60
Vibration resistance	IEC 60
MTTF	246 y

JItrasonic diffuse mode sensor 25...400 mm 0.5 mm 50 mm 5 mm 300 kHz 0.15 % of full scale 1.5% of full scale ≤ ± 0.5 % 20 mm ≤ 3 m/s ≤ 1.3 m/s

RU40U-M18E-2UP8X2-H1151

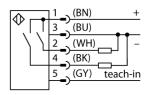
1610012

15...30 VDC 10 % U_{ss} \leq 150 mA \leq 50 mA \leq 1000 Ω \leq 0.1 mA 60 ms 300 ms NO/NC, PNP Switching output Switching output 10.4 Hz \leq 5 mm \leq 2.5 V yes/ Cyclic yes yes

Threaded barrel, M18 straight 75 x Ø 18 mm Metal, CuZn, Nickel-plated Plastic, Epoxyd resin and PU foam Connector, M12 × 1, 5-wire IP67 -25...+70 °C -40...+80 °C EN 60947-5-2 IEC 60068-2 246 years acc. to SN 29500 (Ed. 99) 40 °C

- Smooth sonic transducer face
- Cylindrical housing M18, potted
- Connection via M12 x 1 male
- Teach range adjustable via adapter
- Temperature compensation
- Blind zone: 2.5cm
- Range: 40cm
- Resolution: 0.5mm
- Aperture angle of sonic cone: 15°
- 2 x switching outputs, PNP
- NO/NC programmable

Wiring Diagram



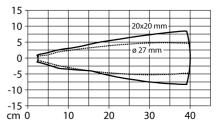
Functional principle

Ultrasonic sensors capture a multitude of objects contactlessly and wear-free with ultrasonic waves. It does not matter whether the object is transparent or opaque, metallic or non-metallic, firm, liquid or powdery. Even environmental conditions such as spray, dust or rain hardly affect their function.

The sonic cone diagram indicates the detection range of the sensor. In accordance with standard EN 60947-5-2, quadratic targets in a range of sizes ($20 \times 20 \text{ mm}$, $100 \times 100 \text{ mm}$) and a round rod with a diameter of 27 mm are used.

Important: The detection ranges for other targets may differ from those for standard targets due to the different reflection properties and geometries.

Sonic Cone



MTTF note

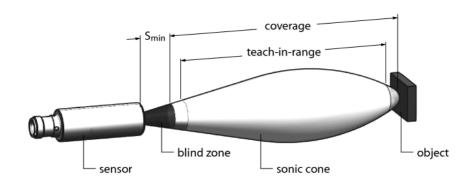
LED, Yellow

LED, Green



Ultrasonic Sensor Diffuse Mode Sensor RU40U-M18E-2UP8X2-H1151

Mounting instructions/Description



Settings

The ultrasonic sensor features two switching outputs with adjustable switching range. The adjustments can either be made via Easy-Teach adapter or via buttons (please note, only the RU...U-M...E-2UP8X2T-H1151 types have buttons!). Object presence is signalled by the green and yellow LED.

Two switchpoints are taught. They mark the limits of the switching range and may be selected freely within the detection range.

Via Easy-Teach adapter

•Connect the teach adapter TX1-Q20L60 between sensor and connection cable

- •For the first limit value, place object accordingly
- •Press and hold button for at least 2 to 7 s against Gnd

•For the second limit value, place object accordingly

•Press and hold button for at least 2 to 7 s against Ub

Teach button (please note, only the RU...U-M... E-2UP8X2T-H1151 types have buttons!)

- •For the first limit value, place object accordingly
- Press and hold button 2 for at least 2 to 7 s
- •For the second limit value, place object accordingly
- Press and hold button 1 for at least 2 to 7 s

After successful teach-in the sensor automatically runs in standard operating mode. Unsuccessful teach-in is signalled by the LED flashing slowly at a frequency of 5 Hz.

LED response

In standard operating mode both LEDs signal the switching states of the sensor.

- •green: Object is in the detection range but not in the switching range
- yellow: Object is in the switching range
- •off: Object is outside the detection range



Ultrasonic Sensor Diffuse Mode Sensor RU40U-M18E-2UP8X2-H1151

Accessories

Type code	Ident-No.	Description	Dimension drawing
MW-18	6945004	Mounting bracket for threaded barrel sensors; material: Stain- less steel A2 1.4301 (AISI 304)	5,5 9,5 44,5 1,8 7,9

Function accessories

Type code	Ident-No.	Description	Dimension drawing
TX1-Q20L60	6967114	Teach adapter for inductive encoders, linear position, angle, ultrasonic and capacitive sensors	60 30 20 M12x1 50 M12x1 425